



How to sign up for a Canvas Account as an HCSS Parent

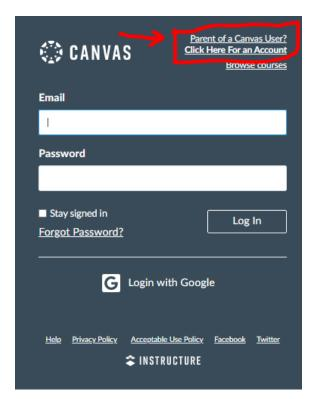
Parents can sign up as an observer in Canvas. Observers can link their Canvas account to their student's account so they can see assignment dues dates, announcements, and other course content. Observers can view the course content but cannot participate in the course.

Open Canvas URL



In a browser window, enter hcss.instructure.com/login/canvas

2. Create Canvas Account



Enter the following information:

- 1. Enter your name in the Your Name field.
- Enter your email in the Your Email field.
- 3. Enter your password in the **Password** field.
- 4. Re-enter your password in the **Re-enter Password** field.
- 5. Enter a pairing code to link your account to your student in the **Student Pairing Code** field. (Please see the next page for the pairing code.)
- 6. Agree to the terms of use by clicking the **You agree to the terms of use** checkbox.
- 7. Click the **Start Participating** button.

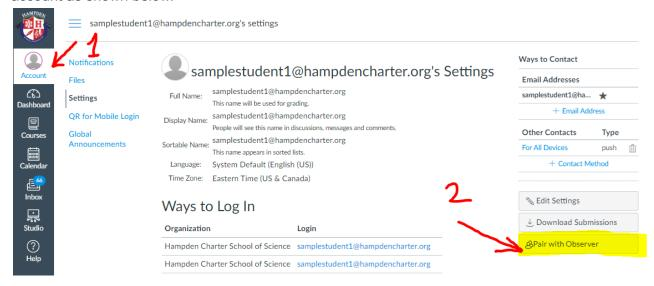
Click "Click Here For an Account"

Parent Signup	×
Your Name	
Your Email	
Password	
Re-enter Password	
Student Deiglag Code	
Student Pairing Code 5	What is a pairing code:
6 ☐ You agree to the terms of use an	d acknowledge the privacy policy.
	Cancel Start Participating



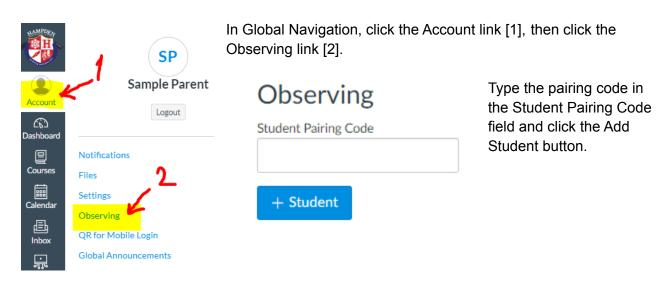


Note: Students can <u>generate pairing codes</u> from their User Settings. If multiple parents need to add the same student, then a student can generate a pairing code for another parent/guardian account as shown below.



How to add additional students in your account

1. Open User Settings



- How do I create an account in the Canvas Parent app on my Android device? Click here
- How do I create an account in the Canvas Parent app on my iOS device? Click here